
MODEL DETAILED PROJECT REPORT

ESTABLISHMENT OF HOSPITALITY PREMISES HOTEL/RESORT/HOMESTAY

UNDER UTTAR POORVA TRANSFORMATIVE INDUSTRIALIZATION SCHEME (UNNATI), 2024



DEPARTMENT FOR PROMOTION OF INDUSTRY AND INTERNAL TRADE MINISTRY OF COMMERCE & INDUSTRY GOVERNMENT OF INDIA



Project Implementation Unit Grant Thornton Bharat LLP 21st Floor, DLF Square Jacaranda Marg, DLF Phase II, Gurugram - 122 002 Haryana, India









Table of C	Contents	Page No.
1.	Introduction	3
2.	Investor's Background	5
3.	Company Profile	5
4.	Details of services and its marketing potential	5
5.	Details of Required Consumables with quantity	7
6.	Proposed location and Site Plan	8
7.	Service Process Flow	9
8.	Cost of the Project	10
9.	Proposed Means of Finance	15
10.	Implementation Schedule with time chart	16
11.	Projected Financial Analysis	17
12.	Projected Employment Details	24
13.	Requirement of Statutory clearances	24







DISCLAIMER

This document has been prepared by Grant Thornton Bharat LLP as a guidance document for interested applicants to apply for UNNATI 2024 scheme.

The views expressed and the conclusions arrived at in this document, including financial, are for representation purposes only.

Being only advisory in nature, such views and conclusions do not represent or reflect, in any way, the policy or views of Grant Thornton Bharat LLP.

Grant Thornton Bharat LLP accept no liability, financial or otherwise, or any deemed financial commitment whatsoever on any view, observation or conclusion expressed herein.





1. Introduction

The resort business in Assam is poised for significant growth, driven by the state's rich natural beauty, cultural heritage, and biodiversity. Assam's tourism industry is increasingly recognized for its potential to boost the local economy through job creation, infrastructure development, and the promotion of sustainable tourism practices. The state's unique attractions, such as its lush tea gardens, wildlife sanctuaries, and vibrant cultural festivals, make it an appealing destination for both domestic and international tourists.

a. About the project

This project envisions the development of a luxurious resort in the picturesque state of Assam, designed to offer an unparalleled blend of comfort, nature, and cultural richness. The resort will feature state-of-the-art amenities, including premium accommodations, dining facilities, recreational areas, and wellness centers, all set against the backdrop of Assam's stunning landscapes. By integrating sustainable practices and leveraging local resources, the project aims to create a unique destination that attracts both domestic and international tourists, thereby contributing to the region's economic growth and promoting its cultural heritage. The total project cost is meticulously planned to ensure the highest standards of quality and service, making this resort a landmark in Assam's hospitality sector.

b. Indian Scenario

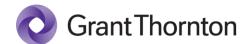
The resort business in India is experiencing robust growth, driven by the country's diverse landscapes, rich cultural heritage, and increasing domestic and international tourism. The hospitality industry in India is projected to grow significantly, with the market size expected to reach USD 475.37 billion by 2029, growing at a CAGR of 13.96%. This growth is fueled by rising disposable incomes, a growing middle class, and a strong preference for leisure travel among Indians.

Resorts in India cater to a wide range of tourists, from luxury seekers to budget travelers. The sector benefits from India's varied attractions, including beaches, mountains, wildlife sanctuaries, and historical sites. Additionally, the government's efforts to boost tourism through initiatives like the development of cruise tourism hubs and the reduction of GST rates for hotels have further enhanced the appeal of the resort business.

However, the industry also faces challenges such as the need for improved infrastructure, effective marketing strategies, and the impact of seasonality on occupancy rates3. Despite these challenges, the resort business in India holds immense potential, offering unique experiences that blend luxury with the country's natural and cultural richness3.

c. State Profile

The resort business in Assam is on an upward trajectory, driven by the state's natural beauty, cultural richness, and biodiversity. Assam's tourism sector has seen significant growth, with a notable increase in both domestic and international tourists. The state's unique attractions, such as its lush tea gardens, wildlife sanctuaries, and vibrant cultural festivals, make it an appealing destination for travelers seeking both relaxation and adventure.





The Assam government has been proactive in promoting tourism through various initiatives, including the New Tourism Policy 2022, which aims to attract private investments and enhance infrastructure. The policy has already led to the signing of major hospitality projects by renowned groups like Tata and Hyatt. Additionally, granting industry status to the tourism sector is expected to further boost investments and development.

However, the resort business in Assam also faces challenges, such as the need for improved infrastructure, effective marketing strategies, and sustainable tourism practices. Addressing these issues will be crucial for the long-term success and sustainability of the resort industry in the region.

Overall, the future of the resort business in Assam looks promising, with ample opportunities for growth and development, provided that the challenges are effectively managed.

d. Sector Overview

The resort business in India is thriving, driven by the country's diverse landscapes, rich cultural heritage, and increasing tourism. Here are some key points about the sector:

Market Growth

<u>Rapid Expansion</u>: The hospitality industry in India is projected to grow significantly, with the market size expected to reach USD 475.37 billion by 2029, growing at a CAGR of 13.96%.

<u>Domestic and International Tourism:</u> Both domestic and international tourism are on the rise, contributing to the steady growth of the resort sector.

Key Drivers

<u>Diverse Attractions</u>: India offers a wide range of attractions, from beaches and mountains to wildlife sanctuaries and historical sites, catering to various types of tourists.

<u>Government Initiatives</u>: The Indian government has implemented several initiatives to boost tourism, such as developing cruise tourism hubs and reducing GST rates for hotels.

Challenges

<u>Infrastructure Development</u>: There is a need for improved infrastructure to support the growing number of tourists.

<u>Seasonality</u>: The resort business is affected by seasonality, which impacts occupancy rates and revenue.

Opportunities

<u>Sustainable Tourism</u>: There is a growing emphasis on sustainable tourism practices, which can attract environmentally conscious travelers.

<u>Innovative Accommodations</u>: The rise of innovative accommodation options like boutique resorts and eco-friendly lodges is creating new opportunities in the market.

Overall, the resort business in India holds immense potential, offering unique experiences that blend luxury with the country's natural and cultural richness. Addressing the challenges and leveraging the opportunities can ensure sustained growth and success in this sector.







2. Investor's Background

Details of all Investors in below format

Name	To be filled by the applicant
DOB	To be filled by the applicant
PAN	To be filled by the applicant
Address	To be filled by the applicant
Academic Qualification	To be filled by the applicant
Experience in business	To be filled by the applicant
Functional Responsibly in Unit	To be filled by the applicant
Name of associate concern (if any)	To be filled by the applicant
Nature of association (if any)	To be filled by the applicant
Net Worth	To be filled by the applicant

3. Company Profile

Name of the Unit Constitution To be filled by the applicant To be filled by the applicant PAN To be filled by the applicant Registered Office address To be filled by the applicant Activity To be filled by the applicant Loan details To be filled by the applicant Director To be filled by the applicant Unit Registration To be filled by the applicant Unit Location To be filled by the applicant Category of Project (Manufacturing/Service) To be filled by the applicant Zone To be filled by the applicant To be filled by the applicant		
PAN To be filled by the applicant Registered Office address To be filled by the applicant Activity To be filled by the applicant Loan details To be filled by the applicant Director To be filled by the applicant Unit Registration To be filled by the applicant Unit Location To be filled by the applicant Category of Project (Manufacturing/Service) To be filled by the applicant Zone To be filled by the applicant	Name of the Unit	To be filled by the applicant
Registered Office address To be filled by the applicant To be filled by the applicant Loan details To be filled by the applicant Director To be filled by the applicant Unit Registration To be filled by the applicant Unit Location To be filled by the applicant Category of Project (Manufacturing/Service) To be filled by the applicant Zone To be filled by the applicant	Constitution	To be filled by the applicant
Activity To be filled by the applicant Loan details To be filled by the applicant Director To be filled by the applicant Unit Registration To be filled by the applicant Unit Location To be filled by the applicant Category of Project (Manufacturing/Service) To be filled by the applicant Zone To be filled by the applicant To be filled by the applicant To be filled by the applicant	PAN	To be filled by the applicant
Loan details To be filled by the applicant Director To be filled by the applicant Unit Registration To be filled by the applicant Unit Location To be filled by the applicant To be filled by the applicant Category of Project (Manufacturing/Service) To be filled by the applicant Zone To be filled by the applicant To be filled by the applicant	Registered Office address	To be filled by the applicant
Director To be filled by the applicant Unit Registration To be filled by the applicant Unit Location To be filled by the applicant Category of Project (Manufacturing/Service) To be filled by the applicant Zone To be filled by the applicant To be filled by the applicant To be filled by the applicant	Activity	To be filled by the applicant
Unit Registration To be filled by the applicant Unit Location Category of Project (Manufacturing/Service) To be filled by the applicant	Loan details	To be filled by the applicant
Unit Location Category of Project (Manufacturing/Service) To be filled by the applicant District To be filled by the applicant	Director	To be filled by the applicant
Category of Project (Manufacturing/Service) To be filled by the applicant To be filled by the applicant District To be filled by the applicant	Unit Registration	To be filled by the applicant
Zone To be filled by the applicant District To be filled by the applicant	Unit Location	To be filled by the applicant
District To be filled by the applicant	Category of Project (Manufacturing/Service)	To be filled by the applicant
	Zone	To be filled by the applicant
State To be filled by the applicant	District	To be filled by the applicant
	State	To be filled by the applicant

4. Details of services and its marketing potential

Details of Services for ABC Resort in Assam





Accommodation:

- Luxury Villas: Private villas with premium amenities and scenic views.
- Deluxe Rooms: Spacious rooms with modern facilities.
- Eco-Friendly Cottages: Sustainable accommodations blending with nature.

Dining:

- Multi-Cuisine Restaurant: Offering local Assamese delicacies and international cuisine.
- Tea Lounge: Featuring Assam's famous teas and light snacks.
- Barbecue Area: Outdoor dining with grilled specialties.

Recreational Activities:

- Nature Trails and Hiking: Guided tours through tea gardens and nearby forests.
- Wildlife Safaris: Excursions to nearby wildlife sanctuaries.
- Water Sports: Activities like kayaking and river rafting on the Brahmaputra River.

Wellness and Spa:

- · Ayurvedic Spa: Traditional treatments and massages.
- Yoga and Meditation: Sessions for relaxation and wellness.
- Fitness Center: Equipped with modern exercise facilities.

Cultural Experiences:

- Local Craft Workshops: Hands-on sessions with local artisans.
- Cultural Performances: Traditional dance and music shows.
- Tea Tasting Tours: Visits to tea plantations with tasting sessions.

Event Spaces:


- Conference Halls: Facilities for business meetings and conferences.
- Banquet Halls: Venues for weddings and social events.
- Outdoor Event Spaces: Scenic locations for special occasions.

Marketing Potential

Target Audience:

- Domestic Tourists: Families, couples, and adventure seekers from across India.
- International Tourists: Travelers from Europe, North America, and Southeast Asia interested in cultural and eco-tourism.
- Corporate Clients: Companies looking for retreat and conference venues.

Marketing Strategies:





- Digital Marketing: Utilizing social media platforms, SEO, and online travel agencies to reach a wider audience.
- Collaborations: Partnering with travel agencies, airlines, and tourism boards.
- Promotional Packages: Offering special deals during festivals and off-peak seasons.
- Content Marketing: Creating engaging content like blogs, videos, and virtual tours showcasing the resort and its surroundings.

<u>Unique Selling Points (USPs):</u>

- Location: Proximity to natural attractions like tea gardens, wildlife sanctuaries, and the Brahmaputra River.
- Cultural Immersion: Authentic Assamese experiences through food, crafts, and performances.
- Sustainability: Eco-friendly practices and accommodations.

Customer Engagement:

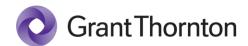
- Loyalty Programs: Rewarding repeat guests with discounts and special offers.
- Feedback Systems: Encouraging guest reviews and using feedback for continuous improvement.
- Personalized Services: Tailoring experiences to meet individual guest preferences.

By offering a diverse range of services and leveraging effective marketing strategies, ABC resort in Assam can attract a broad spectrum of tourists and establish itself as a premier destination in the region.

5. Details of Required Consumables with quantity

Supplier	Consumable	Quantity	Year	Cost
To be filled by the	Furniture	To be filled by the applicant	To be filled by the applicant	To be filled by the applicant
applicant	Restaurant/Bar Consumables	To be filled by the applicant	To be filled by the applicant	To be filled by the applicant
	Stationary items	To be filled by the applicant	To be filled by the applicant	To be filled by the applicant
	Internet facility (LAN/wifi)	To be filled by the applicant	To be filled by the applicant	To be filled by the applicant
	Lights & fans	To be filled by the applicant	To be filled by the applicant	To be filled by the applicant
	Plants & pots	To be filled by the applicant	To be filled by the applicant	To be filled by the applicant
	Fabric items (Bed sheets, towels, Curtains, etc.)	To be filled by the applicant	To be filled by the applicant	To be filled by the applicant







Wall decorations	To be filled by the applicant	To be filled by the applicant	To be filled by the applicant
Any other	To be filled by the applicant	To be filled by the applicant	To be filled by the applicant

6. Proposed location and Site Plan

SI. No.	Particulars	Details
1	Land Area	To be filled by applicant
2	Status of Legal title & Possession	To be filled by applicant
3	if leased, Period of lease	To be filled by applicant
4	Coordinates of location	To be filled by applicant
5	Details of CLU	To be filled by applicant
6	Connectivity to roads	
	i) State Highway (in Km.)	To be filled by applicant
	ii) National Highway (in Km.)	
7	Availability of Water	To be filled by applicant
8	Availability of Power	To be filled by applicant

a. Electrical Power

Electricity (30 KW power required for 300 Days with 2 Shift i.e. Effective Hr. 016 hr. Present rate-Rs. 7.00/Unit

i. Construction Phase


KW	Quarter of the Year
To be filled by the applicant	To be filled by the applicant

ii. Steady Phase

KW	Quarter of the Year
To be filled by the applicant	To be filled by the applicant

iii. Peak Phase







KW	Quarter of the Year
To be filled by the applicant	To be filled by the applicant

b. Water Requirement (Administrative + Rooms + Pool)

i. Construction Phase

Quantity	Quarter of the Year
In Liter	To be filled by the applicant

ii. Steady Phase

Quantity	Quarter of the Year
In Liter	To be filled by the applicant

iii. Peak Phase

Quantity	Quarter of the Year
In Liter	To be filled by the applicant

- c. Transportation System
- d. Local Infrastructure
- e. Raw material procurement for daily services

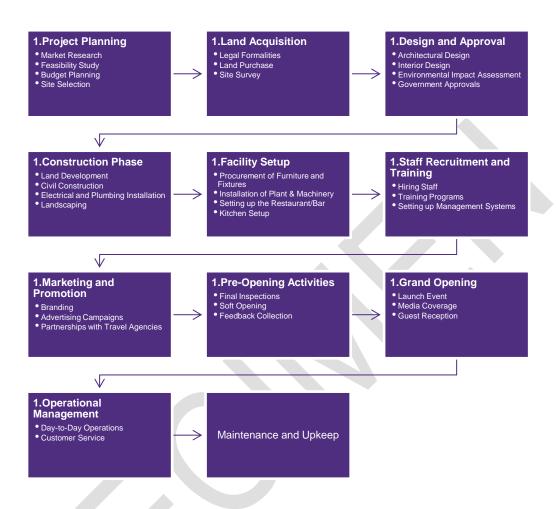
7. Service Process Flow

Service development stages to be defined with details of input required at each stage of service setup and output generated after each stage.









8. Cost of the Project

Particulars	Amount (Rs. In Lacs)
Land and Site Development	10,00,000.00
Civil Construction	80,00,000.00
Plant & Machinery	21,51,200.00
Electrical Installation	20,00,000.00
Preliminary and Preoperative Expenses	20,00,000.00
Miscellaneous Fixed Assets	5,00,000.00
Margin for Working Capital (@25%)	8,78,000.00





Contingency Fund	2,25,000.00
Total Project Cost	1,67,54,200.00

a. Land details

The assumed required area for setting up the resort is Unit is approx. 5555.5 Sq.Ft. The rate for Land is- Rs. 1,80/Sq.ft.

So, the Cost of Land- Rs.380 \times 2631.5 = Rs. 10,00,000.00

b. Building and civil works details

Applicant to include Detailed BOQ for Civil constructions.

Civil works estimate- Rs.80,00,000.00

c. Plant and machinery details

Equipment	Quantity	Unit Price (₹)	Total Price (₹)	GST Rate (%)	Total Price with GST (₹)
Commercial Refrigerator	1	1,50,000	1,50,000	18%	1,77,000
Cooking Range (4 Burners)	1	80,000	80,000	18%	94,400
Convection Oven	1	1,20,000	1,20,000	18%	1,41,600
Exhaust Hood	1	50,000	50,000	18%	59,000
Deep Fryer	1	60,000	60,000	18%	70,800
Food Processor	1	40,000	40,000	18%	47,200
Commercial Blender	1	20,000	20,000	18%	23,600
Dishwashing Machine	1	1,00,000	1,00,000	18%	1,18,000
Stainless Steel Work Table	2	25,000	50,000	18%	59,000
Storage Racks	3	15,000	45,000	18%	53,100
Mixer Grinder	1	15,000	15,000	18%	17,700
Ice Maker	1	70,000	70,000	18%	82,600





Microwave Oven	1	25,000	25,000	18%	29,500
Water Purifier	1	20,000	20,000	18%	23,600

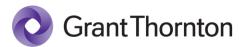
Equipment	Quantity	Unit Price (₹)	Total Price (₹)	GST Rate (%)	Total Price with GST (₹)
Bar Counter	1	1,00,000	1,00,000	18%	1,18,000
Cocktail Shaker Set	2	5,000	10,000	18%	11,800
Wine Cooler	1	50,000	50,000	18%	59,000
Glassware Set	1	30,000	30,000	18%	35,400
Bar Blender	1	15,000	15,000	18%	17,700
Beer Dispenser	1	60,000	60,000	18%	70,800
Bar Utensils	1	10,000	10,000	18%	11,800

Category	Total Price (₹)	Total Price with GST (₹)
Kitchen Equipment	8,45,000	9,96,100
Bar Equipment	3,25,000	3,83,700
HVAC system	4,23,728	5,00,000
DG set	2,30,000	2,71,400
Grand Total		21,51,200.00

d. Pre-operative expenses details

Approx- Rs. 20,00,000.00







e. Working Capital details

I) Utilities (Per Annum)

S. No.	Particulars	Rs. per Kw	Total KW	in lakh	"@70% CU	"@75% CU	"@80% CU	"@85% CU	"@90% CU
1	Fixed (per Kw)	300	30	1.08	1.08	1.08	1.08	1.08	1.08
2	Variable cost (unit)	7.00	14	3.76	1.32	1.41	1.51	1.60	1.69
4	DG Set (37.5 KVA)	20	30	5.76	2.02	2.30	2.30	2.45	2.59
	Total variable cost				3.33	3.57	3.81	3.81	4.05

ii) Salary & Wages (Per Annum)

	Manpower for Admin and services					
Name of Position	No	Unit	Rate in INR	Salary per year	Salary per year	
Resort manager	1	Month		12		
			50,000.00		6,00,000.00	
Accountant	1	Month		12		
			30,000.00		3,60,000.00	
Data Operator	1	Month		12		
			20,000.00		2,40,000.00	
Chef	2	Month		12		
			25,000.00		6,00,000.00	







Security Guard	1	Month		12	
			10,000.00		1,20,000.00
Server	4	Day		12	
			15,000.00		7,20,000.00
Cleaner	2	Month		12	
			10,000.00		2,40,000.00
Total					2880000.00
In Lakh					28.80

Note: Every year increment @ 5% has been considered towards financial calculation

iii) Raw materials for consumables:

Raw materials required for consumable can be taken from Point No.5.

Assuming Rs. 3,00,000.00 per annum.

iv) Selling& General Administration (Annum)

SI. No.	Designation	No.	/Month (Rs.)	Total/Annum (Rs.)
1	Digital Media Handler	1	10,000	1,20,000
1	Salesperson	2	20,000	4,80,000
	G	6,00,000/-		

v) Advertisement & General Stores







SI. No.	Items	Cost (Rs.)
1	Advertisement per Annum	1,00,000/-
2	General Stores & Inventory	1,85,500/-
	Total	2,85,500/-

WORKING CAPITAL= I+II+III= 3,33,000 +28,80,00 + 3,00,000/-= Rs. 35,13,000.00/-

9. Proposed Means of Finance

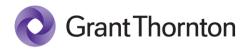
Particulars	Amount (Rs. In La)
Promoter's Capital	67.542
Unsecured Loans	-
Term Loan form Bank/ Financial Institution	100.00
Total	167.542





10. Implementation Schedule with time chart

Activities	Starting Month	Ending Month
Arrangement of land	To be filled by applicant	To be filled by applicant
Single window clearance	To be filled by applicant	To be filled by applicant
Land development	To be filled by applicant	To be filled by applicant
Building and Civil Works	To be filled by applicant	To be filled by applicant
Order and delivery of P&M	To be filled by applicant	To be filled by applicant
Power arrangement	To be filled by applicant	To be filled by applicant
Manpower arrangement	To be filled by applicant	To be filled by applicant
Procurement of raw materials	To be filled by applicant	To be filled by applicant
Trial Operation	To be filled by applicant	To be filled by applicant
Commercial Operation	To be filled by applicant	To be filled by applicant

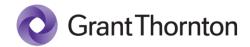




11. Projected Financial Analysis

a. Installed Service capacity	Per day
Resort rooms	32000
Other amenities like Restaurant/Bar/Pool/etc.	35000
Per Annum	2,01,00,000

b. SCHEDULE OF PRODUCTION AND SALES					
RAW MAT	ERIAL MIX AND	CONSUMABLES F	REQUIRED		
Item	Quantity	Unit	Rate		Amount
Consumables					15,00,000.00
c. Cost of Raw Material Consumed/Annum	₹ 15,00,000.00				
Parameters	1 st Year	2 nd Year	3 rd Year	4 th Year	5 th Year
Capacity Utilization	70%	75%	80%	85%	90%
Total production capacity per annum (in MT)	2,01,00,00	00 2,01,00,000	2,01,00,000	2,01,00,000	2,01,00,000
Revenue as per Capacity Utilized	14070000	15075000	16080000	17085000	18090000
d. BREAK UP PRODUCTION AS PER UTILIZED CAPA	CITY				
ITEMS	1 st Year	2 nd Year	3 rd Year	4 th Year	5 th Year
Capacity Utilization	70%	75%	80%	85%	90%
Service	14070000	15075000	16080000	17085000	18090000
TOTAL PRODUCTION	14070000	15075000	16080000	17085000	18090000





Sales Details					
Items	1 st Year	2 nd Year	3 rd Year	4 th Year	5 th Year
Service	1,40,70,000	1,50,75,000	1,60,80,000	1,70,85,000	1,80,90,000
Considering GST RATE@18%	2532600	2713500	2894400	3075300	3256200
GROSS Sales Price	16602600	17788500	18974400	20160300	21346200
e. COST OF PRODUCTION					
Items	1 st Year	2 nd year	3 rd Year	4 th Year	5 th Year
Capacity utilization	70%	75%	80%	85%	90%
Consumables	₹ 10,50,000.00	₹ 11,25,000.00	₹ 12,00,000.00	₹ 12,75,000.00	₹ 13,50,000.00
Power & Fuel	333000	357000	381000	405000	429000
Direct Labor & Wages	2880000	3168000.00	3484800.00	3833280.00	4216608.00
Consumable Stores	49000	52500	56000	59500	63000
Repairs & Maintenance	28000	30000	32000	34000	36000
Other Manufacturing Exp.	12250	13125	14000	14875	15750
COST OF PRODUCTION	4352250	4745625	5167800	5621655	6110358

f. PROJECTED PROFITABILITY STATEMENT							
	1 st Year	2 nd year	3 rd Year	4 th Year	5 th Year		
Capacity Utilized	70%	75%	80%	85%	90%		
A. Sales							
Gross Sales	16602600	17788500	18974400	20160300	21346200		
Less: GST	2532600	2713500	2894400	3075300	3256200		





NET SALES	14070000	15075000	16080000	17085000	18090000
B. Cost of Production					
Consumables	₹ 10,50,000.00	₹ 11,25,000.00	₹ 12,00,000.00	₹ 12,75,000.00	₹ 13,50,000.00
Power & Fuel	333000	357000	381000	405000	429000
Direct Labour & Wages	2880000	3168000	3484800	3833280	4216608
Consumable Stores	49000	52500	56000	59500	63000
Repairs & Maintenance	28000	30000	32000	34000	36000
Other Manufacturing Exp.	12250	13125	14000	14875	15750
Total Cost of Production (C)	4352250	4745625	5167800	5621655	6110358
g. Gross Profit (A-C)	12250350	13042875	13806600	14538645	15235842
Interest Expenses					
Interest Expenses (Term Loan) @12% /Annum for 10 yr.	1170330.95	1100409.72	1021620.72	932839.31	832798.2
Interest Expenses (WC Loan) @12% /Annum	76000	60000	66000	72000	78000
Selling, General & Administrative Exp.	257500	257500	257500	257500	257500
Profit before Taxation	10746519.05	11624965.28	12461479.28	13276305.69	14067543.8
Provision for Taxation	3223955.715	3487489.584	3738443.784	3982891.707	4220263.14
Profit After Taxation	7522563.335	8137475.696	8723035.496	9293413.983	9847280.66

h. DEBT SERVICE COVERAGE RATIO (COMPANY AS A WHOLE)						
		1 st Year	2 nd year	3 rd Year	4 th Year	5 th Year
Profit After Tax		7522563.335	8137475.696	8723035.496	9293413.983	9847280.66





Add: - Interest Expenses (Term Loan) @12% /Annum for 10yrs	1170330.95	1100409.72	1021620.72	932839.31	832798.2
Interest Expenses (WC Loan) @12% /Annum for 10 yrs	103000	77000	83000	89000	95000
Depreciation	257500	257500	257500	257500	257500
Total (A)	3274251.1	4678789.7	5338345.48	5997684.14	6669998.27
Interest Expenses (Term Loan) @12% /Annum for 10yrs	1170330.95	1100409.72	1021620.72	932839.31	832798.2
Interest Expenses (WC Loan) @12% /Annum for 10 yrs	76000	60000	66000	72000	78000
Depreciation	257500	257500	257500	257500	257500
Total (A)	3274251.1	4678789.7	5338345.48	5997684.14	6669998.27
Interest Expenses (Term Loan) @12% /Annum for 10yrs	1170330.95	335134	253147	161672	59612
Interest Expenses (WC Loan) @12% /Annum for 10 yrs	76000	708400	708400	708400	708400
Term Loan Repayment	635019	708503	790490	881964	984024
Total Debt Payment (B)	1881349.95	1752037	1752037	1752036	1752036
DSCR (A/B)	1.40	2.27	2.60	2.92	3.25
Cash Inflow	2639232.1	3970286.7	4547855.48	5115720.14	5685974.27
i.BREAK EVEN ANALYSIS	1 st year	2 nd year	3 rd Year	4 th Year	5 th Year
A. Net Sales	14070000	15075000	16080000	17085000	18090000
B. Variable Expenses					
Raw Materials Consumed	1050000	1125000	1200000	1275000	1350000
Power & Fuel	333000	357000	381000	405000	429000
Consumable Stores	49000	52500	56000	59500	63000
Repairs & Maintenance	28000	30000	32000	34000	36000
Other Manufacturing Exp.	12250	13125	14000	14875	15750





	1472250	1577625	1683000	1788375	1893750
C. Contribution (A-B)	12597750	13497375	14397000	15296625	16196250
D. Fixed Expenses					
Direct Labour & Wages	2880000	3168000	3484800	3833280	4216608
Selling, General & Administration	257500	257500	257500	257500	257500
	3137500	3425500	3742300	4090780	4474108
Breakeven Sales at Operating Capacity	0.90	0.90	0.90	0.90	0.90

Projected Balance Sheet						
	1st Year	2nd Year	3rd Year	4th Year	5th Year	
Liabilities						
Capital	21106450	21499825	21922000	22375855	22864558	
Revenue Reserves	16602600	17788500	18974400	20160300	21346200	
Net Worth	37709050	39288325	40896400	42536155	44210758	
Term Loan	10000000	10000000	10000000	10000000	10000000	
Working Capital Limit	1000000	1000000	1000000	1000000	1000000	
Current Liabilities						
Creditors	8599930	8768800	8950342	9145823.2	9608790	
Liability for expenses	20572119	20645603	20727590	20819064	20921124	
Total	77881099	79702728	81574332	83501042.2	85740672	
Assets						

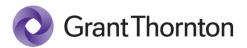




Projected Balance Sheet						
	1st Year	2nd Year	3rd Year	4th Year	5th Year	
Fixed Assets						
Gross block	20000000	23000000	27600000	34500000	44850000	
Depreciation	259800	259800	259800	259800	259800	
Net Fixed Assets	19740200	22740200	27340200	34240200	44590200	
Non Current asset/investments	0	0	0	0	15000000	
Current assets						
Inventory	7546000	10564400	12073600	12073600	12073600	
Debtors						
Security Deposits						
Loans and Advances						
Cash & Bank Balance	4651068.1	5982123.7	6559692.48	7127556.14	7697810.27	
Total	31937268.1	39286723.7	45973492.48	53441356.14	79361610.27	


Investment	239.71	Lakhs
Cash In Flow (5 yrs)	219.59	Lakhs







(PAT- Depreciation- Interest)			
PAY BACK PREIOD	6	Years	





12. Projected Employment Details

Resort manager	1	Month
Accountant	1	Month
Data Operator	1	Month
Chef	2	Month
Security Guard	1	Month
Server	4	Day
Cleaner	2	Month
Total	12	

13. Requirement of Statutory clearances

Item	Status
Partnership Deed	
Lease deed registration	
PAN	
GST Registration	
UDYAM	
Trade License	
NOC form local authority	